Rust Building Transitions

Proposal



Hitting the frame with a hammer causes it to build













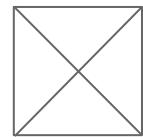






Placed buildings start out as a frame.

Transitions between states uses an animation.



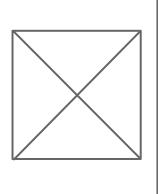
The transition animation for a wall's Frame to Level 1 would be simple.

The animation is played up until the build progress.

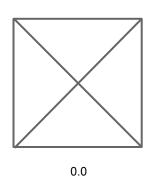
If we're 50% build the animation will be paused at 0.5 way through.

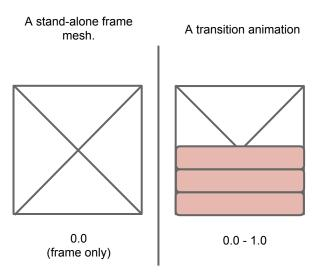
If we hit again and get to 60% built it will play up until 0.6 etc

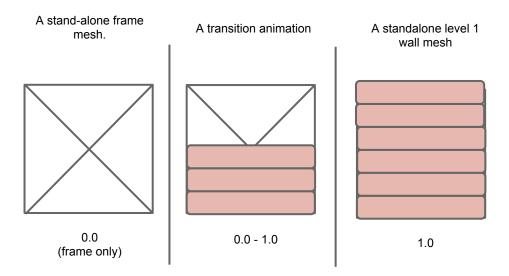
etc.




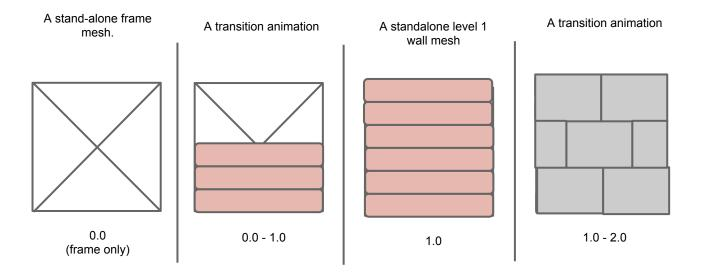
A stand-alone frame mesh.

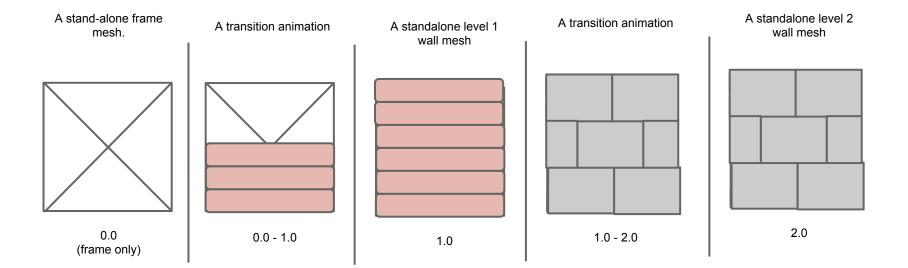






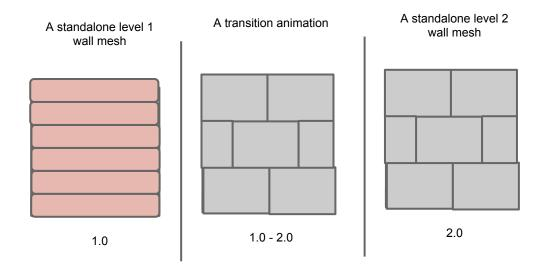






These meshes would be non animated and as low poly as we can get away with.. for performance reasons. (You won't be rendering the transition meshes anywhere near as often). A stand-alone frame A standalone level 2 A transition animation A transition animation A standalone level 1 mesh. wall mesh wall mesh 2.0 0.0 1.0 - 2.0 0.0 - 1.01.0 (frame only)

Destruction can work exactly the same way, but backwards.



This means that if something is half destructed, it can be repaired seamlessly.

Actions:
Make test animations and meshes to make sure this works. This should be done quick and dirty.
We need to nail down the look for each building component, in each upgraded state, then nail down the transitions between them.